Information on your Council Tax 2021/22

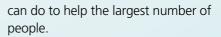


li



Wandsworth has become a byword for low council tax and high quality services

For decades we have put our residents front and centre of everything we do. And making sure you pay the lowest council tax in London remains very important to us – no more so than now.



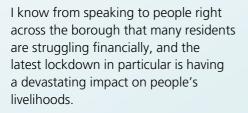
I know there are many in our community who also want to help to make a difference. The council is planning an innovation this year and setting up a charitable trust to take donations to harness the goodwill of those who help others.

But as proud as we are of our low council tax record and the fact our residents are paying around half the London average, you know Wandsworth is also a lot more than that. This borough remains the best place to live and work in because we use your money sensibly and focus on the services that most matter to you.

Parks have been a haven for people during the pandemic and we have really

taken a pride in maintaining and enhancing our parks over the years. Every year we plant hundreds of new trees to make Wandsworth a leafy and pleasant environment.

This of course all ties in with our commitment to combat



We are in the unique position here in Wandsworth to help people when it matters the most. Years of responsible financial management taking a sensible approach to spending has meant that we can do the most to help you during these uncertain times when every little helps.

That's why I'm pleased to say that Wandsworth Council will be freezing its share of the council tax for the next financial year to ensure there is no additional strain on people's budgets. This is the single most effective thing we



2 Council Tax 2021/2022

climate change and our significant investment to become a carbon-neutral council by 2030 and London's greenest inner borough.

We are also well underway on our commitment to build a thousand new homes for local people on council land and we continue to invest further in creating thousands of affordable homes.

Our schools are some of the best in London, with 93 per cent rated by Ofsted as good or outstanding – twice the national average. Our record of delivering a fantastic education for our young people is something we are very proud of. This has been a really tough year for pupils and we have helped those most in need and supported home learning by providing over 5000 laptops and notebooks.

Unlike some neighbouring councils, we have retained weekly bin collections and each year we spend more than £4m a year on cleaning the streets and £5m maintaining pavements and roads.

We are all proud to call Wandsworth home, a low tax borough that provides the best quality of life for its residents – all this makes Wandsworth a really special place.

ani Gari-d. -

Cllr Ravi Govindia Leader of Wandsworth Council

Contents

Information on your council tax

Contacts	5
Council tax	6
Council tax reduction scheme	6-7
Reductions for disability	7
Discounts	8
Exemptions	9-10
Council tax valuation bands	11-12
Council tax liability appeals	12
Our charter	13
Our service performance	13
Complaints	14

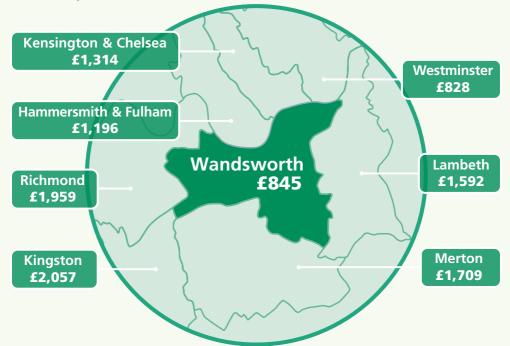
How we spend your council tax

Council tax amounts	15
Combining the council tax for two authorities	16-17
Wandsworth Council	18-20
Greater London Authority	21-24
Environment Agency	25
Western Riverside Waste Authority	26
London Pensions Fund Authority	27

Council tax staying low

Wandsworth residents will again pay the lowest average council tax this coming year. The council is consulting local people on a voluntary community contribution scheme with the proceeds passed in full to an independent charitable trust. Look out for a leaflet sent with your council tax bill. If you are struggling financially, the council has various schemes that can help, including crisis payments. <u>Find out more</u>

There are also schemes to apply for council tax discounts, reductions and exemptions. <u>Find out more</u>



Council tax bills 2021/22. Band D equivalent properties including GLA precept. Provisional figures subject to final approval from councils concerned and may not account for local levies.

Help keep bills low by paying with Direct Debit. Phone (020) 8871 7799 or visit www.wandsworth.gov.uk/counciltax

4 Council Tax 2021/2022 Help maintain a low council tax - set up a direct debit today

Contacts

Council tax service:

Council Tax Service Wandsworth Council PO Box 65962 London SW18 9HN

Website	www.wandsworth.gov.uk		
Contact us online	www.wandsworth.gov.uk/contact/counciltax		
Sign up for online services	www.wandsworth.gov.uk/counciltax		
Billing enquiries	(020) 8871 8081		
To set up a Direct Debit	(020) 8871 7799		
Payments by debit/credit card	0800 021 7763 (free of charge)		
Fax	(020) 8871 8148		

Benefits service including council tax reduction enquiries:

Benefits Service Wandsworth Council PO Box 500 London SW18 2PN

Websitewww.wandsworth.gov.ukContact us onlinewww.wandsworth.gov.uk/contact/benefitsBenefit enquiries:(020) 8871 8081

The information contained in this leaflet forms part of the statutory demand notice. The required contents are set down in the Local Government Finance Act 1992, Schedule 1, Council Tax and Non-Domestic Rating (Demand Notices) (England) Regulations 1993 (SI 1993/191).

Your council tax

Council tax is a form of local taxation that helps pay for local services, such as refuse collection, care for the elderly, and the police and fire service.

The council tax came into existence from 1 April 1993.

It is charged on all domestic properties and is based upon the value of the property as assessed in 1991. You will receive your council tax bill at the end of March each year, or as soon as you tell us you have moved into a property.

The amount that you pay also includes certain other amounts that the council collects on behalf of 'precepting' bodies such as the Greater London Authority (GLA).

Council tax reduction

Council tax reduction is a local scheme to provide assistance for people with their council tax. The scheme is set by the council but must follow some government set rules, including protection for pensioners.

If you are on a low income or in receipt of benefits such as Job Seekers Allowance, Employment and Support Allowance or Universal Credit you may be entitled to council tax reduction. The amount of reduction you are entitled to depends on certain factors such as:

- Any income or savings you may have
- The circumstances of any other people who live with you
- The amount of council tax you pay

You can apply for council tax reduction if you are a person liable for council tax and your savings are less than £16,000.

If you are a pensioner, you may be entitled to more help through the Pension Credit Scheme. If you are not already getting Pension Credit you should contact the Pension Service on 0800 991234.

If you are of pension age you can claim second adult rebate, based on the income of any second adult in your property.

If you are entitled to either council tax reduction or second adult rebate this will be paid into your council tax account and you will get a bill for the lower amount.

If you are on Universal credit or any other benefit you will need to apply separately for Council Tax reduction as this is not paid as part of your entitlement.

To find out more about our local scheme or to make an application for council tax reduction visit **www.wandsworth.gov.uk/benefits**.

If you receive council tax reduction you must tell us about any changes in your circumstances which might affect your award; for example, you have a change in your income or have a change in the number of people in your household. Your award could be affected if you fail to tell us of the change within 21 days. Any excess reduction resulting from a failure to notify changes of circumstance will be recovered

Failure to notify a change or providing incorrect information could result in prosecution or a financial penalty being imposed.

Reductions for disability

If a room in your home is used to meet the special needs of a disabled resident, your council tax bill may be reduced by one band below that set by the Valuation Office Agency.

You may also get a reduction if certain alterations have been made to your home to meet the special needs of a disabled person living there. These can include the creation of extra space for a wheelchair to be used indoors, the use of a room for dialysis equipment or the addition of an extra bathroom or kitchen.

The guickest way to apply for a reduction is to visit our website and download the form

Sign up for Council Tax online services www.wandsworth.gov.uk/counciltax



What discounts are available?

If you are the only adult living in your household you can get a 25 per cent reduction off your bill.

Generally, if there are two or more adults living in your household, no reduction will apply. But you can get this reduction if all the adults, except one, fall into one of these categories:

- aged 18 but still at school attracting child benefit, 18 or 19-year-old school leavers.
- a full-time student, student nurse, trainee on youth training course, apprentice, foreign language assistant, part-time student under the age of 20 or non-British spouses of full-time students.
- a patient in hospital, nursing or care home.
- a carer for someone with a disability who is not a spouse, partner or child under 18.
- a person who is severely mentally impaired (e.g. Alzheimer's disease).
- a member of international headquarters and defence organisations or a member of a religious community.
- members (and dependants) of visiting forces.
- persons with diplomatic privilege or immunity.
- a resident of certain types of hostel.
- a person in prison.

If your bill shows that you are not getting a discount, and you think you should have one, please tell us straight away.

If you are already getting a discount, and there are changes in your circumstances which might affect that discount, you must tell us at once. If you do not do this, or you give false information, you could be prosecuted.

The quickest way to apply for a discount is to visit our website and download the form.

Long-term empty premium

From the 1 April 2019, properties that have been unoccupied and unfurnished for more than **two** years will be charged an additional premium of 100% council tax. From 1 April 2020 this premium increased to 200% for properties that have been unoccupied and unfurnished for more than **five** years. From 1 April 2021 this premium will increase again to 300% for properties that have been unoccupied and unfurnished for more than **ten** years. This is regardless of any change of ownership during that period.

Sign up for Council Tax online services www.wandsworth.gov.uk/counciltax

What exemptions are available?

Exemptions applying to vacant properties

- Class B (Charity and empty) owned, and was last occupied, by a charity exempt for up to six months.
- Class D (Vacant and liable person detained) left empty by someone who has gone into prison.
- Class E (Vacant and liable person in hospital) left empty by someone who has gone to live in a hospital or care home.
- Class F (Vacant and liable person deceased) waiting for probate or letters of administration to be granted, and for up to six months after.
- Class G (Occupation prohibited by law) empty because occupation is prohibited by law.
- **Class H** (Vacant held for a minister of religion) waiting to be occupied by a minister of religion.
- **Class I** (Vacant and liable person living elsewhere to receive personal care) left empty by someone who has moved to receive personal care.
- **Class J** (Vacant and liable person living elsewhere to provide personal care) left empty by someone who has moved to provide personal care.
- **Class K** (Vacant left empty by a student) owned by a student studying elsewhere, who last lived in the property as his or her main home.
- Class L (Vacant and has been repossessed) property has been repossessed.
- Class Q (Vacant and liable person bankrupt) property is the responsibility of a bankrupt's trustee.
- Class R (Unoccupied pitch or mooring) an unoccupied caravan pitch or boat mooring.
- **Class T** (Unoccupied annexe to an occupied dwelling) an unoccupied annexe to an occupied property.

Exemptions applying to occupied properties.

- **Class M** (Student halls of residence) provided predominantly for full time students.
- **Class N** (Student household) occupied only by students, school or college leavers or by certain spouses or dependants of students.
- Class O (Armed forces accommodation) living accommodation for UK armed forces.
- Class P (Visiting forces accommodation) visiting forces accommodation.
- Class S (Occupied under 18s) occupied only by persons under 18.
- Class U (Occupied by SMIs) occupied only by severely mentally impaired persons.
- **Class V** (Occupied by diplomat) occupied by person with diplomatic privilege or immunity.
- Class W (Granny annexe) occupied only by relatives aged 65 and over.

You may be able to get a 50 per cent discount for an annexe that is occupied by a relative under 65 years of age.

If your bill shows that you are not getting an exemption, and you think you should have one, please tell us straight away.

If you are already getting an exemption, and there are changes in your circumstances which might affect that exemption, you must tell us at once. If you do not do this, or you give false information, you could be prosecuted.

The quickest way to apply for an exemption is to visit our website and download the form.

Sign up for Council Tax online services www.wandsworth.gov.uk/counciltax

Valuation bands

The amount of council tax depends on the valuation band of the property. The council tax payable for this year, for each band, is shown on page 15 of this booklet. Every property has been placed in one of eight valuation bands. The band for your property is shown on your bill.

The valuation band for each property has been decided by the HM Revenue and Customs' Valuation Office Agency, not by the council. The band is based on the value of the property estimated on 1 April 1991. As property prices are changeable, this was set as the standard rate for valuing all properties.

The values for each band are as follows:

April 1991 Property Values							
Band A up to £40,000	Band E up to £120,000						
Band B up to £52,000	Band F up to £160,000						
Band C up to £68,000	Band G up to £320,000						
Band D up to £88,000	Band H over £320,000						

In some circumstances you can appeal to the Valuation Office Agency for a lower banding. An appeal can only be made by:

- the person liable to pay the council tax in a dwelling, for example a tenant or owner-occupier, or
- the owner of the dwelling, even if that person is not the occupier.
- if you bought the property recently, and the Valuation Officer/Listing Officer then changed its banding, you can appeal within six months of the date you became responsible for council tax for the property.

Other circumstances where an appeal can be made are:

- a drop in the value of the property caused by the demolition of part of the property, or a major change in the state of the local area.
- if you start or stop using part of the property for business purposes, or the balance between domestic and business use changes.
- if the house is converted into flats.

General changes in house prices after 1 April 1991 will not affect bandings, so appeals based solely on these changes will not succeed.

You can contact the VOA at **gov.uk/contact-voa**. If you are unable to use the online service, you can also contact the VOA on **03000 501 501**.

You can find out more about when you can challenge your band and what you need to do at gov.uk/challenge-council-tax-band. If you challenge your band, you must continue to pay council tax at your current band until your appeal is decided.

Can I appeal?

Tax payers are entitled to appeal against a decision made by the council about their council tax liability if they:

- disagree that their property is a chargeable property.
- disagree that they are the person liable to pay council tax.
- disagree with the calculation of the amount of council tax due.

Anyone disagreeing with a decision made by the council must first contact the council tax service, providing their name and address, council tax reference number and the reasons for the appeal. If you are not satisfied with the outcome of the appeal, or have not received a response to the appeal within two months, you can make a further appeal to the Valuation Tribunal.

Information about how to submit an appeal to the Valuation Tribunal can be found on their website, the address of which can be found below.

Payments must continue to be made in accordance with the council tax banding currently in force whilst any appeal is pending.

The Valuation Tribunal which deals with Wandsworth is as follows:

Valuation Tribunal Service 2nd Floor 120 Leman Street London E1 8EU

Email: appeals@valuationtribunal.gov.uk Telephone: 0303 445 8100 www.valuationtribunal.gov.uk/council-tax

Our charter

Our aim is to provide you with an efficient, friendly and helpful service and to inform you of your rights and duties as a taxpayer.

Telephone enquiries - please use the direct line (020) 8871 8081 to use our automated, self-service line 24 hours a day.

We will meet the needs of our customers wherever we can. For example, home visits will be available in some cases for our elderly or disabled customers.

We will look at the pattern of complaints and suggestions and try to improve areas where there are continuing problems.

We aim to meet the following targets:

- all items of correspondence should be answered within 15 working days.
- council tax refunds should be made within 15 working days of receipt.
- any complaints will be taken seriously and should be answered fully within ten working days.

Our service performance

The figures below show our performance in meeting service standards during 2019/2020. The previous year's figures are in brackets.

- we authorised 99% (99%) of all council tax refunds within ten working days.
- we collected 98.2% (98.3%) of council tax.
- we received 39 (60) complaints.
- we increased the number of direct debit accounts by 1,141 from 95,691 to 96,832.

Complaints

Making a complaint

Unfortunately there are times when things go wrong and as part of our commitment to delivering high-quality services we want to know when this happens. If you are dissatisfied with any aspect of the service you have received you should let us know as soon as possible.

More information on how to do this can be found at **www.wandsworth.gov.uk/complaints**

Protecting public money

This authority is under a duty to protect the public funds it administers, and to this end may use any information you have provided for the prevention and detection of fraud. We may also share this information with other bodies responsible for auditing or administering public funds for these purposes.

The council audit team are working with the National Fraud Initiative to cross reference council tax data against other council records to ensure only those that genuinely live alone receive the single person discount.



How we spend **your council tax**

Council tax amounts

Your council tax helps pay for local services, such as refuse collection, care for the elderly, and the police and fire service.

The tax is charged at eight different levels, each covering a different band of property values. The levels have to be in these ratios to one another:

Band	Α	В	С	D	E	F	G	н	
Ratio	6	7	8	9	11	13	15	18	

The tables below show the council tax amounts for 2021/22 compared with last year's amounts.

Main part of the borough	2020/21 £	2021/22 £
Band A	529.04	559.41
Band B	617.22	652.64
Band C	705.39	745.87
Band D	793.56	839.10
Band E	969.91	1,025.57
Band F	1,146.26	1,212.05
Band G	1,322.61	1,398.51
Band H	1,587.13	1,678.22
Wimbledon and Putney (including Conservators	Commons Conservators' a ' levy)	rea
		rea 580.07
(including Conservators	' levy)	
(including Conservators Band A	' levy) 549.31	580.07
(including Conservators Band A Band B	' levy) 549.31 640.87	580.07 676.75
(including Conservators Band A Band B Band C	' levy) 549.31 640.87 732.42	580.07 676.75 773.42
(including Conservators Band A Band B Band C Band D	<pre>' levy) 549.31 640.87 732.42 823.97</pre>	580.07 676.75 773.42 870.10
(including Conservators Band A Band B Band C Band D Band E	<pre>' levy) 549.31 640.87 732.42 823.97 1,007.08</pre>	580.07 676.75 773.42 870.10 1,063.46

telephone our automated direct debit line (020) 8871 7799

Council Tax 2021/2022 15

Combining the council tax for two authorities

The council tax collected by Wandsworth Council has to cover the spending needs of Wandsworth Council and the Greater London Authority (GLA). The amounts for each authority are added together to work out the total council tax for each band. The table below shows how the amounts for each authority have been combined for band D properties in the borough.

2	2020/21 £	2021/22 £	Increase	
Wandsworth Council (average) Adult social care*	425.94 41.81	425.94 55.84	0.00% 3.00%	
Total Wandsworth Council (average)	467.75	481.78	3.00%	
GLA	332.07	363.66	9.51%	
Total	799.82	845.44	5.70%	

*The council tax attributable to Wandsworth includes a precept to fund adult social care.

Adult social care funding

The Secretary of State for Communities and Local Government has made an offer to adult social care authorities. ("Adult social care authorities" are local authorities which have functions under Part 1 of the Care Act 2014, namely county councils in England, district councils for an area in England for which there is no county council, London borough councils, the Common Council of the City of London and the Council of the Isles of Scilly.)

The offer is the option of an adult social care authority being able to charge an additional "precept" on its council tax for financial years from the financial year beginning in 2016 without holding a referendum, to assist the authority in meeting expenditure on adult social care. In the Local Government Finance. On 10 February, the House of Commons again approved this precept with a maximum level set at 3 per cent.

Council Tax 2021/22

Current legislation allows Wandsworth Council to increase the main element of its council tax charge by up to 2 per cent without requiring a referendum in order to gain public approval. For 2021/22 Wandsworth Council has chosen to **freeze** this charge.

In addition, a further 3 per cent will be charged as a precept to fund adult social care.

The average band D council tax for 2021/22 is therefore £481.78 which is an increase of 3 per cent on 2020/21 and is below the referendum threshold of 5 per cent. The average council tax charge is a blended rate of the amounts paid by those properties that attract an additional levy for the Wimbledon & Putney Commons Conservators and the rest of the borough.



Wandsworth Council

The table below shows the council's expenditure plans for 2021/22 in comparison with 2020/21, revised budget position.

		OSS				et
	Expenditure Income		ome	Expenditure		
	21/22	20/21	21/22	20/21	21/22	20/21
	£m	£m	£m	£m	£m	£m
Adult Care & Health Services						
Adult Services Operations	109.4	105.0	24.0	23.4	85.5	81.6
Commissioning & Quality Standards	19.8	19.9	1.3	0.7	18.5	19.1
Business Resources	3.3	3.1	0.4	0.3	3.0	2.8
Public Health	3.5	3.5	27.8	27.1	-24.3	-23.6
Total	136.1	131.5	53.4	51.5	82.7	79.9
Community Services & Open Spaces						
Arts Service	0.5	0.4	0.0	0.0	0.5	0.4
Contracts & Leisure	42.5	40.6	6.5	10.1	36.0	30.5
Highways Operations & Street Scene	2.4	2.3	2.1	2.1	0.3	0.2
Total	45.4	43.4	8.6	12.2	36.8	31.2
Education & Children's Services						
Children & Families	48.0	46.0	3.9	1.3	44.1	44.7
Early Help	21.1	22.9	3.0	4.8	18.1	18.1
Education, Performance & Planning	10.4	25.8	5.0	5.1	5.4	20.7
Business Resources	16.7	4.4	2.6	0.4	14.0	4.0
Total	96.2	99.1	14.5	11.6	81.7	87.5
Finance, Resources & Climate Sustai	nability	,				
General Services						
- Chief Executive and other Departments	5 2.5	2.6	0.6	0.5	1.9	2.1
- Resources Department	12.3	13.0	22.2	30.2	-9.9	-17.2
Revenue Services	183.3	197.7	176.7	190.5	6.6	7.2
Property Services	3.1	2.3	6.5	6.4	-3.4	-4.1
Economic Development	2.9	2.6	1.4	1.4	1.5	1.2
Other Environmental Services and						
Regulatory Services	4.6	4.3	0.9	0.9	3.7	3.4
Total	208.8	222.6	208.3	229.9	0.5	-7.3

18 Council Tax 2021/2022

Help maintain a low council tax - set up a direct debit today

	Gross Expenditure Income		N Expen	et diture		
£m	22/22 £m	20/21 £m	21/22 £m	20/21 £m	21/22 £m	20/21
Housing & Regeneration						
Private Sector Housing	1.2	1.1	0.6	0.5	0.6	0.6
Housing Services	37.4	28.0	28.3	21.6	9.1	6.4
Housing Management & Service Strategy	1.6	1.4	1.4	1.3	0.2	0.1
Total	40.2	30.5	30.3	23.4	9.9	7.1
Strategic Planning and Transportati	on					
Planning & Transport	4.7	4.1	3.4	3.3	1.3	0.8
Traffic & Engineering	34.6	36.2	38.4	37.5	-3.8	-1.3
Total	39.3	40.4	41.8	40.8	-2.5	-0.4
Non Service Specific Grants	0.0	0.0	49.1	37.1	-49.1	-37.1
COVID-19 Contingency	3.5	0.0	0.0	0.0	3.5	0.0
Charges Between Services	5.6	5.8	5.6	5.8	0.0	0.0
Total Expenditure on Services	575.0	573.2	411.6	412.4	163.4	160.8



telephone our automated direct debit line (020) 8871 7799

	2021/22 £m	2020/21 £m
Total Expenditure on Services (excluding levies counting as council expenditure)	163.4	160.8
Special Levy Wimbledon & Putney Commons Conservators	0.9	0.8
Other Levies London Pensions Fund Authority Western Riverside Waste Authority Lee Valley Regional Park Authority Environment Agency	2.0 1.4 0.3 0.3	2.0 1.5 0.3 0.3
Council Services and Levies Use of Reserves and Balances	168.3 -0.4	165.7 -0.5
Council's Net Expenditure	167.9	165.1
Local Authority Finance Settlement	-101.7	-100.3
Collection Fund Surplus	-0.6	-1.5
Council Tax Requirement	65.6	63.3

(Figures may not sum exactly due to rounding)

The council works out the tax for band D by dividing the council tax requirement of £65.6 million, less the Conservators' levy, by the tax base. This gives a figure of £475.45 (including the precept to fund adult social care). The tax base (136,064) is the total number of properties in the eight valuation bands, after allowing for exemptions, discounts, premiums and the council tax reduction scheme, weighted for the amount that can be collected from each band compared with band D.

The council tax requirement includes £861,377 for the levy payable to the Wimbledon and Putney Commons Conservators for Wandsworth's share of the upkeep of the commons. The tax base for the Conservators' area is 27,789. Dividing their levy by this tax base gives the additional £31.00, which is the difference between the two band D amounts shown on page 15. Only those householders in the levying area pay this extra amount. The additional amount paid by taxpayers at band D in this area is therefore £0.59 (1.9 per cent) higher than in the previous year.

If you would like to know more about the council's spending plans, please write to:

Deputy Director of Resources, Wandsworth Council, Town Hall, Wandsworth High Street, London SW18 2PU Telephone: (020) 8871 5370 Email: accountancy@richmondandwandsworth.gov.uk

Wimbledon and Putney Commons Conservators can be contacted at:

Manor Cottage, Windmill Road, Wimbledon Common, London SW19 5NR Telephone: (020) 8788 7655 Email: rangersoffice@wpcc.org.uk www.wpcc.org.uk



telephone our automated direct debit line (020) 8871 7799

Greater London Authority

The Mayor of London's budget for the 2021/22 financial year sets out his priorities to support London's recovery from the COVID-19 pandemic and to tackle the huge social, health and economic inequalities which it has exposed and exacerbated. It supports job creation and London's business community, our city's future growth and economic success and the Mayor's vision to rebuild London as a greener, cleaner and safer city with stronger and more cohesive communities.

This year's budget will provide resources to improve the key public services Londoners need. This includes delivering more genuinely affordable homes, securing funding to maintain and expand the capital's transport infrastructure and tackling toxic air pollution and the climate emergency. The budget also provides resources to support jobs and growth, fund skills and retraining programmes, help rough sleepers, invest in youth services and make London a fairer and cleaner place to live.

The budget prioritises resources for the Metropolitan Police and London Fire Brigade to keep Londoners safe, including violence reduction initiatives and initiatives to improve opportunities for young Londoners. In light of the significant reductions in fare revenues and property tax income due to the pandemic some difficult decisions have been unavoidable. However, this budget remains focused on delivering a swift and sustainable recovery from the pandemic, as well as building the better, brighter, fairer future all Londoners want and deserve.

Council tax for GLA Services

The GLA's share of the council tax for a typical Band D property has been increased by £31.59 (or 61p per week) to £363.66. The additional income raised will fund the Metropolitan Police and the London Fire Brigade and will also go towards maintaining existing travel concessions for the under 18s and Londoners aged 60 and over. Council taxpayers in the City of London, which has its own police force, will pay £96.53.

Council tax	2020/21 £	Change £	2021/22 £
MOPAC (Met Police)	252.13	15.00	267.13
LFC (London Fire Brigade)	55.28	1.59	56.87
GLA	22.69	-0.12	22.57
TfL (Transport)	1.97	15.12	17.09
Total	332.07	31.59	363.66

Investing in frontline services

This budget will enable the Mayor to fulfil his key priorities for London. These include:

- ensuring the Metropolitan Police have the resources they need to tackle violent crime the Mayor has funded 1,300 additional police officer posts from locally raised council tax and business rates revenues;
- tackling the underlying causes of crime through the rollout of funding to support disadvantaged young Londoners access positive opportunities and constructive activities that allow them to make the most of their potential, as well as resources for new violence reduction initiatives;
- protecting vulnerable children and women at risk of abuse and domestic violence;
- providing enough resources to the London Fire Brigade (LFB) to ensure that first and second fire engines arrive at emergency incidents within 10 minutes on at least 90 per cent of occasions and 12 minutes on at least 95 per cent of occasions respectively, after being dispatched. The Mayor is also providing resources to rollout a transformation programme so that the LFB can implement the recommendations of the Grenfell fire inquiry. This includes investing in the new vehicles and equipment required;
- working with London boroughs to maintain existing concessionary travel and assisted door to door transport schemes. This includes for example, maintaining free bus and tram travel for under 18s as well as free off-peak travel across the network for Londoners aged 60+, the disabled, armed forces personnel in uniform and eligible armed services veterans and protecting the Taxicard and Dial a Ride schemes;
- continuing the Hopper bus fare, which makes transport more affordable for millions of Londoners;
- opening the central London section of the Elizabeth line (the operational name for Crossrail) in the first half of 2022, followed by the full line opening with through services as soon as possible to increase central London's rail capacity by ten per cent. TfL will also open the Northern line extension to Nine Elms and Battersea Power station in 2021;
- continuing to tackle London's housing crisis, by investing £4.4 billion to continue delivering 116,000 affordable home starts within London by 2023 and an additional 35,000 by 2026, as well as allocating resources to tackle homelessness and reduce rough sleeping;
- tackling the climate emergency through continued roll out of a £50 million Green New Deal for London fund;
- investing in Healthy Streets to fund projects to enable more walking and cycling across London. The Mayor will also expand the Ultra Low Emission Zone to the North and South Circular roads in Autumn 2021 to tackle air pollution; and
- funding projects to bring Londoners together, promote arts, sports and culture, help tackle inequality and improve the environment.

Summary of GLA budget

The following tables compare the GLA group's planned spending for 2021-22 with last year and set out why it has changed. The GLA's gross expenditure is higher this year. This is mainly due to the impact of extra investment planned by the Mayor in transport and policing. Overall the council tax requirement has increased because of the extra funding for the Metropolitan Police, the London Fire Brigade and maintaining existing concessionary free travel for under 18s and Londoners aged 60 and over. There has also been a 1.0 per cent decrease in London's residential property taxbase. Find out more about our budget at: www.london.gov.uk/budget

How the GLA budget is funded	2021/22 £m
Gross expenditure	13,804.4
Government grants and retained business rates	-8,453.9
Fares, charges and other income	-5,136.9
Use of reserves	883.0
Amount met by council tax payers	1,069.6

Changes in spending	2021/22 £m
2020/21 council tax requirement	1,010.9
Inflation	176.7
Efficiencies and other savings	-196.3
New initiatives	383.3
Other changes (for example, fares revenue and government grants)	-278.0
Amount met by council tax payers	1,096.6

Environment Agency South East Region

The Environment Agency is a levying body for its Flood and Coastal Erosion Risk Management Functions under the Flood and Water Management Act 2010 and the Environment Agency (Levies) (England and Wales) Regulations 2011.

The Environment Agency has powers in respect of flood and coastal erosion risk management for 5200 kilometres of main river and along tidal and sea defences in the area of the Thames Regional Flood and Coastal Committee. Money is spent on the construction of new flood defence schemes, the maintenance of the river system and existing flood defences together with the operation of a flood warning system and management of the risk of coastal erosion.

Thames Regional Flood and Coastal Committee	2020/21 £'000	2021/22 £'000
Gross Expenditure	132,291	133,962
Levies Raised	11,807	12,042
Total Council Tax Base	5,163	5,127

The financial details are shown in the table below.

The majority of funding for flood defence comes directly from the Department for the Environment, Food and Rural Affairs (Defra). However, under the new Partnership Funding rule not all schemes will attract full central funding. To provide local funding for local priorities and contributions for partnership funding the Regional Flood and Coastal Committees recommend through the Environment Agency a local levy.

A change in the gross budgeted expenditure between years reflects the programme of works for both capital and revenue needed by the Regional Flood and Coastal Committee to which you contribute. The total Local Levy raised by this committee has increased by 1.99%

The total Local Levy raised has increased from £11,807,323 in 2020/2021 to £12,042,289 for 2021/2022.

For more information on the Environment Agency visit **www.environment-agency.gov.uk**

Western Riverside Waste Authority

Western Riverside Waste Authority is the statutory waste disposal authority for the London Boroughs of Hammersmith & Fulham, Lambeth and Wandsworth and for the Royal Borough of Kensington and Chelsea. The Authority's waste management policies are led by the waste hierarchy principles of waste reduction, reuse and recycling, with the balance of residual waste being transported from the Authority's two transfer stations via the River Thames to an Energy from Waste Facility on the Thames at Belvedere. The Authority has therefore already achieved the Mayor of London's 2025 target of zero municipal waste direct to landfill.

The Authority and its constituent councils agreed on a basis of cost apportionment from 2009/10. Under the agreement, which has been extended to run for a further eight years from 2017/18, the Authority recovers the costs of waste delivered by its constituent councils at a rate per tonne according to the nature of the waste recycled or disposed of. There is a residual annual levy, apportioned on the basis of council tax-base, for overheads and civic amenity waste.

The estimated costs to constituent councils for 2021/22 compared to the original budgeted cost in 2020/21 are shown in the table below.

	2021/22 ect costs £'000	2021/22 Levy £'000	2021/22 Total costs £'000	2020/21 Total costs £'000	Increase/ (Decrease) £'000	Increase/ (Decrease) %
Hammersmith & Fulham	9,430	839	10,269	9,981	288	2.89
Kensington and Chelsea	8,005	1,006	9,010	10,701	(1,691)	(15.80)
Lambeth	15,207	1,150	16,356	15,476	880	5.69
Wandsworth	14,064	1,411	15,475	13,885	1,590	11.45
Total	46,706	4,405	51,111	50,044	1,068	2.13

Total net costs to constituent councils have increased by 2.1% compared to the original budget for 2020/21.

For more information on Western Riverside Waste Authority visit www.wrwa.gov.uk

London Pensions Fund Authority

The London Pensions Fund Authority (LPFA) raises a levy each year to meet expenditure on premature retirement compensation and outstanding personnel matters for which LPFA is responsible and cannot charge to the pension fund. These payments relate to former employees of the Greater London Council (GLC), the Inner London Education Authority (ILEA) and the London Residuary Body (LRB).

For 2021/22, the income to be raised by levies is set out below. The Greater London levy is payable in all boroughs, the Inner London levy only in Inner London Boroughs (including the City of London). The figures show the total to be raised and, in brackets, the percentage change on the previous year.



telephone our automated direct debit line (020) 8871 7799

Designed and produced by Wandsworth Design & Print. wdp@wandsworth.gov.uk BT.1268 (3.21)