Wandsworth Young People's Survey

A summary report of primary and secondary pupils 2022

The questionnaire

The Wandsworth Young People's Survey was developed by the Schools Health Education Unit (SHEU) in partnership with the London Borough of Wandsworth Public Health Team. The purpose of the survey was to obtain pupils' views on aspects of health and wellbeing including: healthy eating; safety; emotional wellbeing and leisure time.

Methodology

All primary and secondary schools were invited to participate in the survey during the spring and summer terms 2022, with the focus on Years 4, 5, 6, 8 and 10 pupils. All surveys were undertaken anonymously online or via a paper based version. Completed paper questionnaires were returned securely to SHEU for processing which were then combined with the online results.

Participation

A total of 3263 pupils took part from 20 primary schools and 4 secondary

schools. There was a reasonable mixture of boys (53%) and girls (42%) across the specified year groups. 4% didn't select male or female. 18% of the pupils surveyed described themselves as White British. 11% of pupils said that they had an additional need or disability. 19% said they were eligible for free school meals (17% currently receive them). 10% said they look after someone at home who couldn't look after themselves. 81% of Year 10 pupils said they were straight/ heterosexual.

Cross-phase data

Many of the questions in each survey (primary and secondary) are identical or very similar. Some of the results of these questions are presented in the 'Cross phase' section of this summary document, so that behaviour can be seen across the age range.

Links

It is possible to look for connections between the answers pupils gave to different questions in the survey and look at behaviour profiles, are there differences between the experience of pupils from different **ethnic backgrounds** for example or whether a pupil who has low self esteem is likely to be bullied, etc.

These finding are listed within the themed documents, but do not link every question asked in the survey; they do however provide an insight to possible future experiences of pupils.

Reports

There are additional reports available, such as summary reports by theme

- Healthy lifestyles
- Drug education and substances
- Emotional health and wellbeing
- Relationships and sexual health
- Safety

Each themed document contains an analysis of behaviour by inequality.

Also, each school has a summary of the findings compared against their equivalent schools across the borough.

3263 young people	were	involved	in	the	survey
-------------------	------	----------	----	-----	--------

School Year	Year 4		Year 6			Total
Age Boys	8-9 311	9-10 321	10-11 356	12-13 283	14-15 357	1,628
Girls	352	343	314	141	145	1,020
Total	691*	706*	689*	439*	525*	3050*

^{*127} pupils didn't tell us their gender another 213 secondary pupils were surveyed in other year groups but are not included in this report.

Reference sample

The Wandsworth sample has been compared with the SHEU wider data sample for other London Boroughs that have surveyed recently. These areas include Camden, Ealing, Greenwich, Haringey, Islington, Kingston and Richmond. Comparisons are shown in brackets throughout the topic reports that have been produced to accompany this summary report.

For more details please contact SHEU Phone 01392 667272 www.sheu.org.uk

TOPICS INCLUDE

Background

COVID-19

Drugs, alcohol and tobacco

Emotional health and wellbeing

Healthy eating

Leisure

Physical activity

Relationships and sexual health

Safety



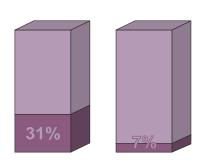


Wandsworth pupils in Year 4, 5 and Year 6 (ages 8 - 11)

BACKGROUND

- □ 35% of pupils describe themselves as White. 21% describe themselves as White British. 18% describe themselves as Asian, 12% describe themselves as Mixed and 15% describe themselves as Black.
- □ 71% of pupils live with their mother and father together; 18% live with 1 parent.
- ☐ 11% said that they had a special need or disability.
- □ 10% of Year 5/6 pupils said that they care for someone at home on a regular basis who is unable to care for themselves. The question was not asked of Year 4 pupils.

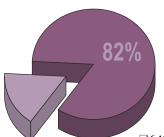
HEALTHY EATING



31% of pupils had eaten 5 or more portions of fruit and vegetables on the day before the survey, 7% had eaten none.

- 9% had nothing to eat or drink for breakfast on the day of the survey. 81% had their breakfast at home, 6% said on the way to school and 11% at school.
- 47% of pupils had cereal for breakfast, 30% toast or bread and 1% said they had chocolate bar/sweets for breakfast on the morning of the survey.
- □ 30% of Year 6 pupils said that they would like to lose weight. 65% of pupils said they were happy with their weight as it is. Question was not asked of younger pupils.
- 50% of pupils had a school meal the day before, 45% had a packed lunch but 1% had no lunch.
- □ 12% of pupils said they get free school meals or vouchers for free school meals. 12% said they have had them in the past (they may be referring to the free meals they received as KS1 pupils) and 1% said 'No, but I could have them if I choose to'.
- 45% of pupils have been to the dentist in the past 6 months. 4% said never and 9% said more than a year ago; 31% can't remember.
- Last time they visited the dentist, 24% had fillings.
- 92% of pupils said that their school teaches them 'quite' or 'very well' about healthy eating.

PHYSICAL ACTIVITY



- 82% of pupils reported that they enjoyed physical activities 'quite a lot' or 'a lot'.
- 23% of pupils said they walked for at least an hour on the last day they reported walking.

in the last week, they had to breathe faster/deeper or get hot and sweaty. 74% said this happened in a PE lesson.

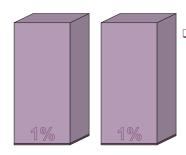
DRUGS, ALCOHOL AND TOBACCO

Drugs

- □ 10% of Year 6 pupils say they are 'fairly sure' or 'certain' they know someone who uses drugs (not alcohol, tobacco or as medicines), in the area where they live.
- ☐ 1% of Year 6 pupils have been offered drugs.

Alcohol

1% of Year 6 pupils drank alcohol (more than just a sip) in the last 7 days.

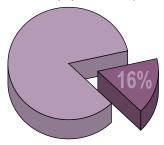


1% of boys and 1% of girls in Year 6 said that they drank an alcoholic drink (more than just a sip) during the week before the survey.

Sunday, Tuesday and Friday were the days pupils said they drank alcohol.

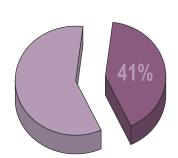
Tobacco

- 98% of Year 6 pupils have never smoked a cigarette.
- ☐ 1% of pupils said they had tried smoking once or twice.



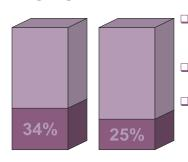
- 16% of pupils said their parents/carers smoke. 21% of 'other white' pupils said this.
- 1 22% said that smoking happens at home. 15% of pupils said that, in their home, smoking only happens outside, 5% said it only happened on the doorstep or in certain rooms. 1% say that smokers can smoke anywhere.
- □ 69% of Year 6 pupils said that their school teaches them 'quite' or 'very well' about drugs, alcohol and smoking.
- 4% of Year 6 pupils said that their parents smoke Shisha. 7% of Asian pupils said this.
- □ 3% of Year 6 pupils have used e-cigarettes.

GROWING UP



- 41% of pupils (59% of Year 6) said teachers in lessons have talked with them about puberty and growing up.
- □ 57% of pupils said their parents have talked with them about this.
- 1 39% (54% of Year 6) said they feel that they know enough about puberty and growing up.
- 71% of pupils said their school teaches them 'quite' or 'very well' about healthy relationships; 56% said this about puberty and growing up.

EMOTIONAL HEALTH AND WELLBEING



- 34% of boys and 25% of girls had high resilience scores.
- 17% of pupils had low resilience scores.
- These scores are derived from a set of questions including - 'What do you do when something goes wrong...'
- 75% of pupils said they worried about at least 1 of the items listed in the questionnaire at least 'quite a lot.
- ☐ The top 5 worries for Year 6 pupils were as follows:

	Boys		Girls
The environment	27%	Schoolwork/tests etc.	31%
Schoolwork/tests etc.	20%	The environment	29%
The mental health of a family member	19%	Problems with friends	28%
Crime	18%	COVID-19	25%
COVID-19	17%	The way you look	23%

- ☐ 72% of pupils said if they were worried about something, they know a trusted adult they could talk to.
- 82% of pupils said if they had a problem that worried them, they would deal with it by spending time on the computer/gaming etc.
- 16% said that they feel lonely 'often' or 'every day'; 68% said 'at least sometimes'.
- 18% said that they feel sad 'often' or 'every day'; 81% said 'at least sometimes'.
- 29% said that they can't concentrate 'often' or 'every day'; 77% said 'at least sometimes'.
- 28% said that they feel angry 'often' or 'every day'; 86% said 'at least sometimes'.

SLEEPING

☐ 53% of primary pupils said they slept for more than 8 hours on the night before the survey; 13% of pupils said they slept for 6 hours or less. (6% of young carers slept for 4 hrs or less compared with 2% of non-young carers).

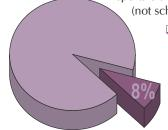
SAFETY including BULLYING

- 70% of pupils (78% of boys and 63% of girls) reported that in the last month they have 'never' felt afraid to be in school because of bullying. 6% of pupils said 'often' or 'very often', 23% said 'sometimes'.
- 22% said they had been bullied at or near school in the last 12 months.
- Asked why bullying happened, 4% of Year 6 pupils said that they had been bullied for their size or weight. 5% said they had been bullied because of the way they look and 3% said it was for being different.
- 13% said that bullying wasn't a problem in their school.
 63% think their school deals with bullying at least 'quite well', while 13% said their school dealt with bullying 'badly' or 'not very well'. (12% of those who were 'often' or 'very often' afraid of going to school because of bullying said their school deals with it badly compared with 2% who weren't as afraid of going to school because of bullying).

- 1 6% of pupils said someone else might feel afraid of coming to school because of them.
- 19% of Year 6 pupils said they use livestreaming (e.g. Instagram live).
- 25% of Year 6 pupils said that they chat to people online that they don't know in real life.
- □ 83% of Year 6 pupils said they have been told how to stay safe while chatting online.
- 81% of pupils said that they feel 'safe' or 'very safe' going to and from school and 88% said this about being at school.
- 85% of pupils said that they feel 'safe' or 'very safe' going out during the day. This falls to 31% saying this about going out after dark.
- 3% of Year 6 pupils said that there has been shouting or arguing between adults at home that frightened them 'every day/almost every day' in the last month.

LEISURE AND LOCAL AREA

- 74% of pupils said that they have been to parks or open spaces in the last 4 weeks. 70% have been to playgrounds.
- 53% of pupils said that they had been to a sports club or class (not school lessons or just watching) in the last 4 weeks.
- een 74% or or or
- □ 36% of pupils said they had been to the cinema/theatre in the last 4 weeks. 35% of pupils said that they had been to a religious, faith or community group in the last 4 weeks.
- □ 40% of pupils said they have been to a music group or have had lessons in the last 4 weeks.
- 58% of boys and 49% of girls said they have been to a sports club or class in the last 4 weeks (not school lessons or just watching).



When asked if anything stopped them from doing activities that they like, 7% of pupils said that it was too expensive. 12% said that they were too busy and 8% of pupils said that none of their friends go.

COVID-19 coronavirus

- 8% of pupils said they never had a computer, laptop or gaming device where they could do school work at home during lockdown. 29% said they did, 'some of the time' and 63% said they did 'all of the time'.
- 4% of pupils said they never have the internet at home where they could do school work. 21% said they did, 'some of the time' and 76% said they did 'all of the time'
- 6% of pupils said that in the last 12 months their family has had to use a food bank at least 'a few times'.
- Pupils were asked if they had been taking care to look after themselves and others during COVID-19. 62% said they 'most of the time' used hand sanitiser when they didn't have access to soap and water.
- □ 5% said they 'never' use a tissue/sleeve when they cough or sneeze; 78% said that they do this most of the time.

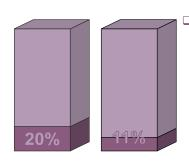
70%

Wandsworth secondary school pupils in Year 8 and Year 10 (ages 12 - 15)

BACKGROUND

- □ 30% of pupils described themselves as White. 14% said they were White British. 20% described themselves as Asian, 14% as Mixed and 25% Black.
- 59% of pupils live with their mother and father together, 28% live with 1 parent while 5% live with mum and dad 'shared'.
- ☐ 11% said that they had a special need or disability.
- 9% of pupils said that they care for someone at home on a regular basis who is unable to care for themselves.

HEALTHY EATING



20% of pupils had eaten 5 or more portions of fruit and vegetables on the day before the survey, 11% had eaten none.

- 22% had nothing to eat or drink for breakfast on the day of the survey. 64% had their breakfast at home. 11% of pupils said they had breakfast on the way to school and 12% said 'at school'.
- 18% of pupils had 'healthy cereal' for breakfast, 26% had toast, bread bagels etc. and 3% said they had chocolate bar/sweets for breakfast on the morning of the survey.
- 35% of pupils said that they would like to lose weight. 53% of pupils said they were happy with their weight as it is.
- 42% of Year 10 girls said they would like to lose weight.
- 48% of pupils had a school lunch yesterday, 15% had a packed lunch but 17% had no lunch.
- 22% of pupils said they get free school meals or vouchers for free school meals. 3% said 'No, but I could get them if I wanted'.
- 59% of pupils said they had visited the dentist in the past 6 months; 2% said 'never' and 10% more than a year ago; 17% can't remember.

PHYSICAL ACTIVITY

- □ 72% of pupils reported that they enjoyed physical activities 'quite a lot' or 'a lot'.
- □ 39% of pupils said they walked for at least an hour on the last day they reported walking last week.
- □ 38% reported that during active play in the last week, they had to breathe faster/deeper or get hot and sweaty. 60% said this happened in a PE lesson.
- 45% of pupils walked to school that morning, 6% came by train/tube and 16% came by car.

RELATIONSHIPS AND SEXUAL HEALTH

- 5% believe there is a special contraception and advice service for young people available locally.
- □ 19% of pupils say they know where they can get condoms free of charge. *11% of Asian pupils said this*.
- □ 39% of Year 10 pupils (32% of boys and 47% of girls) agreed that there is pressure on young people to have sex. 52% of LGBTQ+ Year 10 students said the same.
- 20% of Year 10 pupils agreed that someone who was LGBT would feel comfortable in their school.
- □ 65% of pupils said that their school covers sexuality 'fairly' or 'very well'. 73% said this about healthy relationships and consent. 61% said that their school covers grooming and sexual exploitation 'fairly' or 'very well'.

DRUGS, ALCOHOL AND TOBACCO

Drugs

- □ 14% of pupils have been offered illegal drugs. 22% of pupils from mixed backgrounds reported this.
- By far the most commonly taken drug is cannabis, with 9% of Year 10 saying that they have taken cannabis.
- 9% of pupils have ever taken an illegal drug.
- 2% of pupils reported taking an illegal drug and alcohol on the same occasion.
- Of the most common drugs, the percentage of pupils saying they had taken them were:

	Year 8	Year 10
Cannabis	3%	9%
Nitrous oxide	2%	4%
Ketamine	3%	2%

Alcohol

- ☐ 69% of pupils have never drunk alcohol (76% Year 8, 62% Year 10). **88% of Asian pupils said thi**s.
- 3% of Year 10 pupils usually buy alcohol from a shop and 1% from a pub, bar or nightclub who should only sell to over-18s. 8% said they are given alcohol by their parents.
- □ 14% of pupils usually drink alcohol with family and 2% drink with friends at home. 3% of pupils drank alcohol with friends in a public place.
- The main reasons for drinking alcohol include: to try it/find out what it tastes/feels like (11%) and to celebrate special occasions (9%).

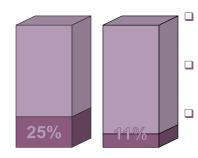
90%

Tobacco

- 90% of pupils said they have never smoked at all. White British pupils were least likely to say this.
- 1% said they had smoked a cigarette in the 7 days before the survey.
- Boys: 1% of Year 8 boys and 4% of Year 10 boys say they smoke 'regularly' or 'occasionally'.
- ☐ Girls: 1% of Year 8 girls and 6% of Year 10 girls say they smoke 'regularly' or 'occasionally'.
- ☐ 74% of pupils said no one ever smokes at home. 19% said smoking only happens outside or on the doorstep. 6% said smoking happens only in certain rooms but 2% said smokers can smoke anywhere in their home.
- 6% of pupils use e-cigarettes 'occasionally' or 'regularly'.

EMOTIONAL HEALTH AND WELL-BEING

- 72% of pupils said that their school covers mental health and wellbeing 'fairly' or 'very well'.
- □ 57% of pupils said that they feel 'quite' or 'very' happy with their life; 9% 'often/always' feel lonely.
- □ 69% of boys and 55% of girls have a trusted adult they can talk to if they were worried about something.



- 25% of boys and 11% of girls had high resilience scores.
- 28% of pupils (18% of boys and 46% of girls) had low resilience scores.
- These scores are derived from a set of questions including 'What do you do when something goes wrong...'
- The top 3 worries for pupils were as follows:

Year 8	Boys		Girls
The future	35%	The future	63%
Getting a job	28%	Schoolwork/tests etc.	58%
Schoolwork/tests etc.	25%	Getting a job	47%

Year 10	Boys		Girls
The future	49%	Schoolwork/tests etc.	74%
Schoolwork/tests etc.	42%	The future	67%
Getting a job	40%	My mental health	57%

- 64% of pupils said if they had a problem that worried them, they know a trusted adults to talk to.
- 79% of pupils (87% of boys and 64% of girls) said if they had a problem that worried them, they would deal with it by spending time on the computer/gaming etc.
- □ 20% of pupils (15% of boys and 29% of girls) said that they worried about the mental health of someone in their family. 23% of pupils who were White British reported this.

SLEEPING

33% of Year 8 pupils and 16% of Year 10 pupils said they slept for more than 8 hours on the night before the survey; 25% of Year 8 pupils and 34% of Year 10 pupils said they slept for 6 hours or less. (38% of young carers have trouble falling or staying asleep compared with 26% of non-young carers).

SAFETY including BULLYING

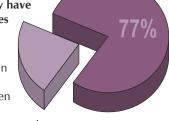
- 82% of pupils (88% of boys and 72% of girls) reported that in the last month they have 'never' felt afraid to be in school because of bullying. 5% of pupils said 'often' or 'very often', 13% said 'sometimes'.
- The main bullying behaviours reported in the last month included: called names 23%, rumours spread 18% and being excluded 12%.
- ☐ If they had been bullied recently, 5% said they had told a member of school staff about it; 15% said they had told a friend. 12% told no-one.
- 77% of pupils said that they feel 'safe' or 'very safe' going to and from school; 79% said this about being at school. 64% of girls who had a mixed background and 58% of White British girls said this about school.

- 85% of pupils said that they feel 'safe' or 'very safe' going out during the day. This falls to 36% (**28% of 'mixed' pupils**) saying this about going out after dark.
- 7% of pupils said they had been the victim of violence or aggression in the area where they live in the last 12 months.
- → 78% of pupils said that school teaches them about staying safe online 'fairly' or 'very well'.
- □ 10% of pupils (10% of boys and 8% of girls) said that they have been involved in a violent incident where they were threatened with a weapon. 15% of Year 10 pupils who identified themselves as Black reported this.
- 3% of pupils said that they have been asked to carry or look after a weapon for someone else. 10% of 'other white' boys reported this.

LEISURE AND LOCAL AREA

- ☐ 77% of pupils said that they have been to parks or open spaces in the last 4 weeks.
- □ 46% of pupils said they had been to the cinema/theatre in the last 4 weeks. 29% of pupils said that they had been to a religious, faith or

community group in the last 4 weeks.

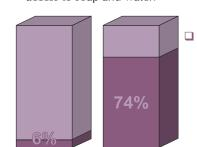


- 25% of pupils said they have been to a music group or have had lessons in the last 4 weeks.
- □ 51% of boys and 32% of girls said they have been to a sports club or class in the last 4 weeks (not school lessons or just watching).
- □ When asked if anything stopped them from doing activities that they like, 7% of pupils said that it is too expensive. 13% said that none of their friends go and 12% of pupils (6% of boys and 24% of girls) said that they were too embarrassed.

ned at 12%

COVID-19 coronavirus

- 6% of pupils said they never had a computer, laptop or gaming device where they could do school work at home during lockdown. 21% said they did, 'some of the time' and 72% said they did 'all of the time'.
- □ 3% of pupils said they never have the internet at home where they could do school work. 14% said they did, 'some of the time' and 83% said they did 'all of the time'
- □ 5% of pupils said that in the last 12 months their family has had to use a food bank at least 'a few times'.
- Pupils were asked if they had been taking care to look after themselves and others during COVID-19. 61% said they 'most of the time' used hand sanitiser when they didn't have access to soap and water.



□ 6% said they 'never' use a tissue/sleeve when they cough or sneeze; 74% said that they do this most of the time.

Questions included in both the primary and secondary versions of the 2022 questionnaire

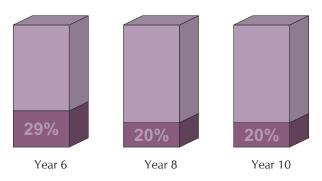
Cross-phase data

The following is a selection of data relating to the set of questions found in the primary and secondary versions of the questionnaire. It is always interesting to see how young people change as they grow up.

HEALTHY EATING

5 a day?

☐ Secondary school pupils are less likely to say that they had at least 5 portions of fruit and vegetables on the day before the survey, compared with primary aged pupils who said the same. 29% of Year 6 pupils compared with 20% of Year 8 and 20% of Year 10 pupils.

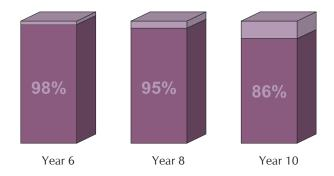


- ☐ Primary aged pupils were less likely to report having nothing to eat or drink for breakfast: Year 6 girls 4%; Year 8 girls 32% and Year 10 girls 34%. Boys figures are: 9%, 12% and 19% respectively.
- ☐ There is a fall in the proportions of girls having healthy cereal for breakfast between the primary and secondary phase. 21% of Year 6 girls, 14% of Year 8 and 14% of Year 10 girls had healthy cereals for breakfast.
- ☐ There is an upward trend in the proportions of girls who say they would like to lose weight. 35% of Year 6 girls, 42% of Year 8 girls and 42% of Year 10 girls said this. This is not the same for the boys, Year 10 boys are the most likely to say they want to lose weight (32%).

TOBACCO

Smoking last week?

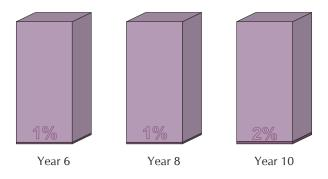
- 0% of the Year 6 pupils smoked a cigarette in the week before the survey. 1% of Year 8 pupils and 1% of Year 10 pupils said the same.
- □ 98% of Year 6 pupils said that they had 'never smoked at all'. 95% of Year 8 and 86% of Year 10 said the same.



ALCOHOL

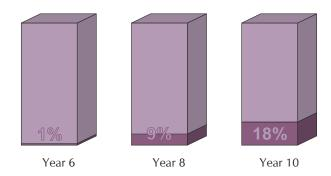
Have you had an alcoholic drink in the last 7 days?

□ 1% of the Year 6 pupils had an alcoholic drink on at least 1 day in the week before the survey. The closest question for comparison in the secondary surveys reveals 1% of Year 8 and 2% of Year 10 pupils said they drink alcohol at least once or twice a week.



ILLEGAL DRUGS

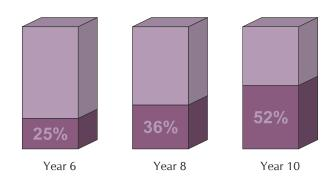
□ 1% of Year 6 pupils said that they have been offered drugs (not alcohol, tobacco or medicines). 9% of Year 8 and 18% of Year 10 school pupils said the same.



EMOTIONAL HEALTH AND WELLBEING

How much do you worry about problems?

25% of Year 6 pupils said they worried about school work exams and tests 'quite a lot' or 'a lot', this rises to 36% of Year 8 pupils and rises again to 52% of Year 10 pupils.

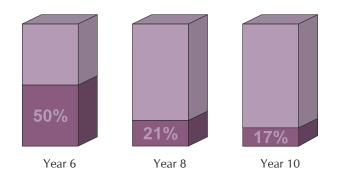


- □ 25% of secondary pupils (13% of boys and 48% of girls) worried about the way they looked, only 16% said the same in the Year 6 survey (11% of boys and 23% of girls).
- □ 17% of Year 6 pupils (13% of boys and 21% of girls) said they worried about their mental health, this rises to 29% of secondary pupils (18% of boys and 49% of girls).
- 15% of secondary pupils (13% of boys and 19% of girls) worried about the environment e.g. climate change, 28% said the same in the Year 6 survey (27% of boys and 29% of girls).

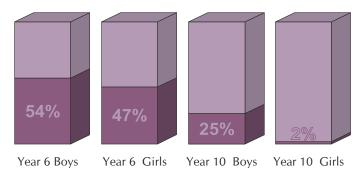
PHYSICAL ACTIVITIES

Active play last week

□ 50% of Year 6 pupils said they engaged in active play on at least 5 days last week. This compares with 21% of Year 8 and 17% of Year 10 pupils:



☐ There are interesting gender differences though:

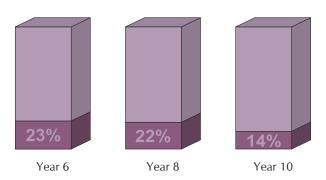


■ 83% of Year 6 pupils said that they enjoy physical activities 'quite a lot' or 'a lot'. 74% of Year 8 and 71% of Year 10 pupils said the same.

SAFETY

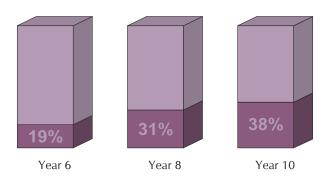
In the last month have you ever been afraid of being in school because of bullying?

23% of Year 6 pupils said that they felt afraid of being in school at least sometimes in the last month. This falls to 22% in Year 8, and again to and 14% in Year 10.



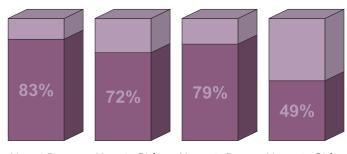
- ☐ For Year 10 LGBTQ+ pupils, 14% said felt afraid at least sometimes. The highest ethnic group reporting being afraid of being in school, because of bullying were Year 8 White British pupils.
- 5% of Year 6 pupils said that they thought others have been afraid to be in school because of them in the last month. 6% of Year 8 and 7% of Year 10 pupils said the same.
- 83% of Year 6 pupils said that they have been told how to stay safe while chatting online. 81% of Year 8 and 75% of Year 10 pupils said school covers staying safe online 'fairly' or 'very well'.

1 19% of Year 6 pupils said that they have received a hurtful, unwanted or nasty message or picture when online. 31% of Year 8 and 38% of Year 10 pupils said the same.



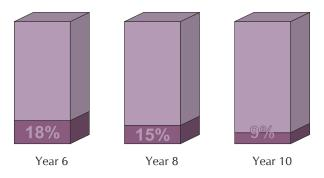
LEISURE AND SAFETY IN LOCAL AREA

77% of Year 6 pupils and 70% of Year 10 pupils said that they feel safe walking, cycling and running:

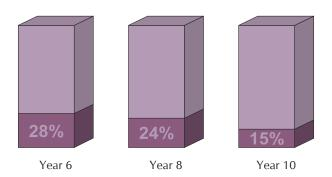


Year 6 Boys Year 6 Girls Year 10 Boys Year 10 Girls

■ 18% of Year 6 pupils said that they worry 'quite a lot' or 'a lot' about crime. 15% of Year 8 and 9% of Year 10 pupils said they worry about crime 'quite a lot' or 'a lot'.



28% of Year 6 pupils said that they have been to their library in their free time in the last 4 weeks. 24% of Year 8 and 15% of Year 10 pupils said the same.



The way forward – over to you

The Wandsworth Young People's Survey was developed by the Schools Health Education Unit (SHEU) in partnership with the London Borough of Wandsworth Public Health Team.

We are grateful to the teachers, schools and the young people for their time and contributions to this survey. The findings will be used to plan services and inform commissioning decisions and further support joint working. In addition the data will be used to inform plans and strategies with schools, the council and partners.

Wandsworth schools who took part in the survey: *Primary schools*

Allfarthing Primary School Brandlehow Primary School Falconbrook Primary School

Fircroft Primary School

Franciscan Primary School

Furzedown Primary School

Gatton (VA) Primary School

Heathmere Primary School

Mosaic Jewish Primary School

Our Lady of Victories Catholic Primary School

Penwortham Primary School

Sacred Heart Catholic Primary School, Battersea

Sacred Heart Catholic Primary School, Roehampton

Sellincourt Primary School

Sheringdale Primary School

Smallwood Primary School and Language Unit

St Joseph's Catholic Primary and Nursery School

St Mary's CE Primary School

St Mary's RC VA Primary School

Trinity St Mary's CE Primary School

Secondary Schools

Ark Bolingbroke Academy Ernest Bevin College Saint John Bosco College Southfields Academy

For more information about the survey please contact:

Zdenka Buchan Public Health Officer - Healthy Schools Lead

Civic Centre York Street Twickenham TW1 3BZ

Phone: 0777 304 4395

E: Zdenka.Buchan@richmondandwandsworth.gov.uk

Glossary:

FSM - Pupils eligible for free school meals

LGBTO - Lesbian, Gay, Bisexual, Transgender, Questioning +

SEND - Special Educational Need or Disability

Transgender - gender is different to that which they were assigned at birth

Young carers - pupils who care for someone at home on a regular basis who are unable to care for themselves.