# SSA EQUALITY IMPACT AND NEEDS ANALYSIS

Directorate	Housing and Regeneration
Service Area	Housing management
Service/policy/function being assessed	Anti-social behaviour policy
Which borough (s) does the service/policy	Wandsworth
apply to	
Staff involved in developing this EINA	Michael Liu
Date approved by Directorate Equality	
Group (if applicable)	
Date approved by Policy and Review	
Manager	
All EINAs must be signed off by the Policy	
and Review Manager	
Date submitted to Directors' Board	

#### 1. Summary

#### Please summarise the key findings of the EINA.

The updated Housing Anti-Social Behaviour (ASB) Policy Statement builds on the previous policy statement and details the Department's objectives and approach to preventing, tackling and reducing ASB. There are not any substantive changes to the main elements and focus of the ASB policy and consequently there is no negative impact on any of the protected characteristic groups as a result of this revision.

The Policy Statement continues to focus on five types of ASB related work, these are: Prevention, Enforcement, Support and Diversionary Activities, Communication and Effective Joint Working, reflecting the standards set out in the Regulatory Framework

ASB disproportionately effects some groups more than others, as evidenced through external data and in the service profile information held. The ASB policy will ensure that the needs of the most Affected groups are addressed. e.g.

- clarity for residents on our ASB commitments
- emphasis on support and access
- commitments on public safety

The policies and practices in the statement will not impact negatively on any groups of people who have one or more protected characteristic. The policies and practices are aimed to support those who may be a risk of committing ASB or a victim of ASB, as detailed in section three below. We will continue to pursue, through procedures and case management recording and survey feedback analysis, opportunities to better record the profile of ASB service users.

#### 2. Evidence gathering and engagement

# a. What evidence has been used for this assessment? For example, national data, local data via DataRich or DataWand

Evidence	Source
Breakdown of projected resident projections based on residents ethnicity, age and gender.	National 2011 Census data and <u>DataWand</u>
Data from our internal records on our tenant profile.	Wandsworth tenant profile and ASB profile
Data from Housing and Regeneration's <u>Annual Equalities Report</u> 2021	
Findings within MOPAC's Police and Crime Plan's impact assessment have been noted. Whilst their focus is police and criminality, it provides contemporary demographic insight and analysis, for example, on increases in hate crime amongst disabled, LGBTQ+ and black ad minority ethnic groups in London.	Mayor's Office for Policing and Crime (MOPAC)

#### b. Who have you engaged and consulted with as part of your assessment?

Individuals/Groups	Consultation/Engagement results	Date	What changed as a result of the consultation
Borough Residents Forum (BRF)	ТВС	ТВС	ТВС

#### 3. Analysis of need

Housing and Regeneration department are responsible for the management of approximately 32,000 properties. 16,600 are tenanted an 15,700 are leasehold. The tenant profile information is based on the lead tenant or leaseholder.

Potential impact on this group of residents and actions taken to mitigate impact and advance equality, diversity and inclusion

Protected	Findings
group	

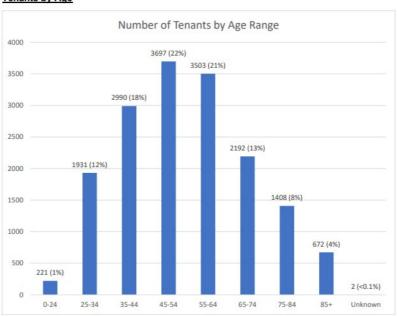
A	ge	

#### **Census 2011 Borough Profile**

2011 Census Table KS102		Wandsworth		
Age structure	No.	%	Rank/348 LAs	
Age 0 to 4	21,670	7.1	46	
Age 5 to 7	9,230	3.0	286	
Age 8 to 9	5,344	1.7	339	
Age 10 to 14	12,521	4.1	344	
Age 15	2,241	0.7	345	
Age 16 to 17	4,621	1.5	345	
Age 18 to 19	5,541	1.8	344	
Age 20 to 24	23,699	7.7	59	
Age 25 to 29	47,217	15.4	2	
Age 30 to 44	93,803	30.6	1	
Age 45 to 59	43,539	14.2	346	
Age 60 to 64	10,658	3.5	343	
Age 65 to 74	14,455	4.7	343	
Age 75 to 84	8,763	2.9	343	
Age 85 to 89	2,355	0.8	340	
Age 90 and over	1,338	0.4	335	
Total	306,995	100		

#### Wandsworth tenant profile

#### Tenants by Age



Of the tenants where the council knows the age of the tenant, the largest number of tenants are in the 45-54 age range (22% of all tenants). 47% of tenants are aged 55 and over. Both of these figures are comparable with 2019/20 figures which were 23% and 46% respectively. The 7,775 tenants aged 55 and over is proportionately much higher than the borough

demographic where the largest age group is aged between 30 and 44(1). This is partly due to sheltered housing tenants (there are approximately 1,100 council owned sheltered properties).

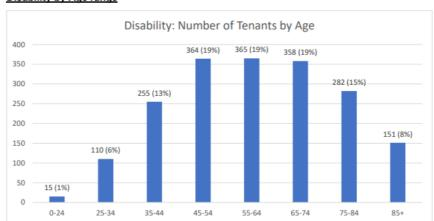
#### Disability

#### **Census 2011**

2011 Census Table KS106 Adults not in	W	andswo	rth
employment and dependent children and persons with long-term health problem or disability	No.	%	Rank/34 8 Las
No adults in employment in household: With dependent children	5,027	3.9	142
No adults in employment in household: No dependent children	22,813	17.5	348
Dependent children in household: All ages	31,665	24.3	317
Dependent children in household: Age 0 to 4	16,474	12.6	75
One person in household with a long-term health problem or disability: With dependent children	4,276	3.3	332
One person in household with a long-term health problem or disability: No dependent			
children	18,177	13.9	347
All households (not sum)	130,493		

#### Wandsworth tenant profile

#### Disability by Age range



Out of the 16,600 tenants we have 1,900 tenants registered as having a disability. This makes up 11% of all tenants. This data, however, is not directly comparable to the above, as our data is of our tenants, rather than total people living in the household. However, no practice within this statement will disproportionately affect anyone with a disability.

#### Sex

#### Census 2011

Gender	No.	%
Female	148,480	48.2
Male	159,832	51.8
Total	308,312	100

#### Wandsworth tenant profile

Of the data held, 67% of the main or primary tenants are listed as female and 33% are male.

#### Wandsworth ASB profile (complainant)

	Female	Male
COMMUNAL MISUSE	59%	41%
CRIMINAL	57%	43%
CUCKOOING	100%	0%
DOMESTIC ABUSE	67%	33%
DRUGS	44%	56%
GARDEN	0%	100%
HATE_RACE	67%	33%
LITTERING	57%	43%
NOISE	50%	50%
OTHER	62%	38%
PHYSICAL VIOLENCE	75%	25%
PET_ANIMAL	64%	36%
SMELLS	0%	100%
VANDALISM	63%	38%
VEHICLE	56%	44%
VERBAL	55%	45%

The percentages used are based on a relatively smaller sample size, for example there was only once incidence of cuckooing recorded. However, where there is data, for example in noise and domestic abuse.

However, no practice within this statement will disproportionately affect anyone of a particular gender.

# Gender reassignmen t

National and borough-level data on gender reassignment is sparse or unavailable. A new categorisation for gender reassignment was added to the 2021 Census.

However, in 2020/2021, 2,630 Hate Crimes against transgender people were recorded by the Police, an increase of 16% from the previous year (Home Office, 2021). This number is still severely underreported because out of 108,100 responses to the National LGBT Survey, 88% of transgender people did not report the most serious type of incident. 48%

of transgender people were not satisfied with the Police response after reporting the most serious types of incidents. Transgender people are more likely to experience threats of physical or sexual harassment or violence compared with the LGBT community as a whole (from National LGBT Survey, Government Equalities Office).

Any positive (or negative) impacts of the ASB policy on other target groups will similarly affect trans people. In addition, it is acknowledged that fear of attack or anti-social behaviour is a particular concern for people from this group. Measures to improve reporting and safety will therefore benefit transgender people.

# Marriage and civil partnership

#### Census 2011

2011 Census Table KS103 Marital and		Wandswort	th
civil partnership status			Rank/348
	No.	%	Las
Single (never married or never registered			
a same-sex civil partnership)	138,767	54.2	9
Married	83,428	32.6	337
In a registered same-sex civil partnership	1,500	0.6	10
Separated (but still legally married or still			
legally in a same-sex civil partnership)	6,311	2.5	167
Divorced or formerly in a same-sex civil			
partnership which is now legally			
dissolved	16,527	6.5	342
Widowed or surviving partner from a			
same-sex civil partnership	9,456	3.7	345
Total	255,989	100	

There is no reliable housing data for tenants who are married or in civil partnerships.

# Pregnancy and maternity

We do not hold reliable housing data for residents who are currently pregnant or on maternity leave,

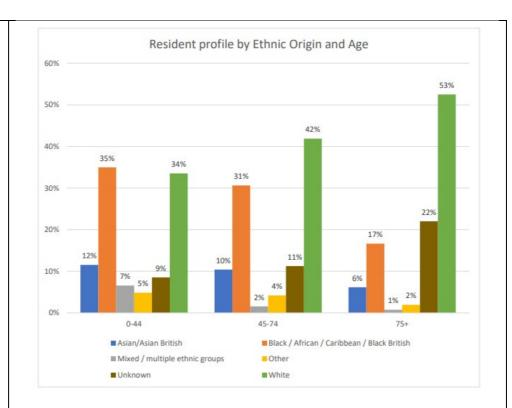
### Race/ethnici ty

#### Census 2011

2011 Census Table KS201 Ethnic group	Wandsworth		
	No.	%	Rank/348 Las
White: English/Welsh/Scottish/Northern Irish/British	163,739	53.3	319
White: Irish	7,664	2.5	10
White: Gypsy or Irish Traveller	163	0.1	254
White: Other White	47,650	15.5	12
TOTAL White	219,216	71.4	

4,642	1.5	26
0.004		
2,034	0.7	23
3,887	1.3	19
4,678	1.5	15
15,241	5.0	
8,642	2.8	59
9,718	3.2	42
1,493	0.5	72
3,715	1.2	36
9,770	3.2	28
33,338	10.9	
14,818	4.8	24
12,297	4.0	14
5,641	1.8	15
32,756	10.6	
		<u> </u>
2,350	0.8	29
2,350 4,094	0.8	29 26
1		
1		
	2,034  3,887  4,678  15,241  8,642  9,718  1,493  3,715  9,770  33,338  14,818  12,297  5,641	2,034       0.7         3,887       1.3         4,678       1.5         15,241       5.0         8,642       2.8         9,718       3.2         1,493       0.5         3,715       1.2         9,770       3.2         33,338       10.9         14,818       4.8         12,297       4.0         5,641       1.8

Wandsworth tenant profile



The two largest ethnic groups are the white ethnic group (41%) and the black ethnic group (30%). The percentage breakdown of tenants by ethnic group has remained largely similar for the last three years. However, the number of tenants from the black ethnic group is higher than the borough demographic which equates to 10.9%. The borough demographic for the white ethnic group is 71.4% which is greater than the number recorded for household tenants.

#### Wandsworth ASB profile

Row Labels	Count of RACE
Asian UK	0.7%
Asian/ Asian British - Indian	0.4%
Asian/ Asian British - Other	3.5%
Asian/ Asian British - Pakistani	2.6%
Black UK	4.4%
Black/ Black British - African	9.0%
Black/ Black British - Caribbean	8.7%
Black/ Black British - Other	3.1%
Chinese	0.2%
Mixed - Other	0.9%
Mixed White & Black Caribbean	1.1%
Mixed White and Black African	0.2%
Other Groups	2.4%
White	41.5%
White British	17.5%
White Irish	1.3%
White Other	2.6%
<b>Grand Total</b>	100.0%

Of the known reports of ASB, White and White British/other/Irish make over 60% of ASB reports. This is broadly in line with the Borough Profile but out of line with the Housing Profile.

## Religion and belief, including non belief

#### **Census 2011**

2011 Census Table QS210 Religion (broad groups)	Wandsworth		
			Rank/348
	No.	%	LAs
Christian	162,590	53	302
Buddhist	2,574	0.8	30
Hindu	6,496	2.1	42
Jewish	1,617	0.5	34
Muslim (Islam)	24,746	8.1	44
Sikh	832	0.3	104
Other religion	1,283	0.4	131
No religion	82,740	27	136
Religion not stated	24,117	7.9	62
Total	306,995	100	885

### Wandsworth profile

There is no reliable housing information for the religion and belief of residents

Sexual orientation	ONS data show the proportion of the UK population aged 16 years and over identifying as heterosexual or straight was 93.6% in 2020. There is no reliable data held for Wandsworth and Wandsworth Housing residents
Across groups i.e older LGBT service users or Black, Asian & Minority Ethnic young men.	Findings within MOPAC's Police and Crime Plan's impact assessment have been noted. Whilst their focus is police and criminality, it provides contemporary demographic insight and analysis, for example, on increases in hate crime amongst disabled, LGBTQ+ and black ad minority ethnic groups in London.

#### Data gaps

Data gap(s)	How will this be addressed?
Latest and up to-date Census data	Once the 2021 census data is released (due
	in late 2022) there will be more up to date
	data disabilities and gender reassignment
	and more accurate and up to date
	demographic and household data to the
	Council .
Wandsworth service profile and tenant and	Our data collection on residents is at the
leaseholder data	point of sign-up. This impacts analysis of
	services and the profile of service users as
	this is the base data which is used. For
	leaseholders, there are greater gaps in the
	demographic profile information.
	New policy underlines the importance of
	understanding the circumstances in and
	ASB case, for example, risk assessments.

## 4. Impact

Protected group	Positive	Negative
Age	The policy is intended to	None identified
	strengthen all resident's	
	awareness of the Housing and	
	Regeneration Department's	

	nocition and responsibilities in	
	position and responsibilities in	
	relation to ASB.	
Disability	We have acknowledged	None identified
	contemporary data which have	
	identified increases in hate crime	
	amongst disabled groups in	
	London. We have made the	
	commitment to carry out risk	
	assessments on relevant cases	
	e.g. where vulnerabilities may be	
•	present	
Sex	We will continue to review	None identified
	categories of ASB to identify if	
	certain groups are affected more	
	or experience certain types of ASB	
	more than others	
Gender	Any positive impacts of the ASB	None identified
reassignment	policy on other target groups will	1 1 1 1 1 1 1 1 1 1 1 1 1 1 1 1 1 1 1 1
reassignment	similarly affect trans people. In	
	1	
	addition, it is acknowledged that	
	fear of attack or anti-social	
	behaviour is a particular concern	
	for people from this group.	
	Measures to improve reporting	
	and safety will therefore benefit	
	transgender people.	
Marriage and	The policy is intended to	None identified
civil partnership	strengthen all resident's	
ран столожир	awareness of the Housing and	
	Regeneration Department's	
	position and responsibilities in	
	1 -	
	relation to ASB. Measures to	
	improve reporting and safety will	
	therefore benefit all protected	
	groups.	
Pregnancy and	The policy is intended to	None identified
maternity	strengthen all resident's	
	awareness of the Housing and	
	Regeneration Department's	
	position and responsibilities in	
	relation to ASB. Measures to	
	improve reporting and safety will	
	therefore benefit all protected	
	groups.	
Race/ethnicity	We have acknowledged	None identified
	contemporary data which have	
	identified increases in hate crime	

	amongst black and minority ethnic groups in London. The policy is intended to strengthen all group's awareness of our position and responsibilities in relation to ASB and associated procedures will be used to support this.	
Religion and belief, including non belief	The policy is intended to strengthen all resident's awareness of the Housing and Regeneration Department's position and responsibilities in relation to ASB. Measures to improve reporting and safety will therefore benefit all protected groups.	None identified
Sexual orientation	We have acknowledged contemporary data which have identified increases in hate crime amongst LGBT+ groups in London. The changes to the policy will ensure that all victims of ASB, especially in underrepresented groups or are targeted because of their characteristics, feel more empowered to make reports and are confident we will take appropriate action.	None identified

# 5. Actions to advance equality, diversity and inclusion

Action	Lead	Deadline
	Officer	
Following approval of the ASB policy, we will review all associated procedures and guidance, including the ASB procedure and Hate-related Incidents procedure	Michael Liu	TBC

# 6. Further Consultation (optional section – complete as appropriate)

Consultation planned	Date of consultation

The changes proposed will be detailed at the Borough Residents Forum (BRF).	TBC
The department will continue to carry out perception surveys to continue to monitor resident satisfaction and assist with any improvements in how ASB cases are handled.	